

Infant/Toddler Sampler

Selections from

The Book of Bounces

The Book of Lullabies

The Book of Simple Songs & Circles


The Book of Tapping & Clapping

The Book of Wiggles & Tickles

Compiled by

John M.

Feierabend



Selection from

The Book of Bounces



Ride the Little Horsey

Ride the little horsey,

with legs crossed, bounce baby on one foot

Go to mill.

Up the road

And down the hill.

uncross legs and gently drop baby to the floor

Riding in a Cart

Riding in a cart
To visit Farmer Brown.
Whoops, the wheel breaks
And the cart falls down!

Ride a Little Horsey

Ride a little horsey Down to town. He don't mind me; He'll fall down. Whoops!

Variation 1

Ride a little horsey Down to town. You better be careful So you don't fall down.

Variation 2

Ride a horse, ride a horse, Ride a horse to town. Ride a horse, ride a horse, Whoops! - fall down!

The Book of Bounces



Leg Over Leg

Leg over leg As the dog went to Dover. When he got there, Whoops! He went over.

one large bounce switching baby from one knee to the other on the word whoops"

Variation 1

Leg over leg
As the dog goes to Dover.
When he comes to a wall,
Jump! He goes over!

one large bounce switching baby from one knee
to the other on the word 'jump'

Variation 2

Leg over leg
As the dog went to Dover.
When he came to a stile,
Jump! He went over!

one large bounce switching baby from one knee
to the other on the word 'jump'

Old Farmer Giles

Old Farmer Giles,

start the bounce on one knee

He went seven miles

With his faithful dog, Old Rover.

Old Farmer Giles, When he came to the stiles, Took a run and then jumped clean over.

an extra high bounce to the other knee

Father and Mother and Uncle John

Father and Mother and Uncle John, All rode to market upon a white ram. Off fell Father and off fell Mother lean baby to one side and then to the other And away rode Uncle John.

bounce a little faster

Variation

Mother and Father and Uncle John Went to market one by one.

Mother fell off!

lean baby to one side
And Father fell off!
lean baby to the other side
But Uncle John went on
and on and on ...
bounce faster and faster

The Book of Wiggles & Tickles

This Little Cow

This little cow eats grass.
This little cow eats hay.
This little cow drinks water.
This little cow runs away.
This little cow does nothing,
But just lies down all day.
We'll chase her, we'll chase her,
We'll chase her away.

with one finger, draw a circle in baby's palm then run up baby's arm and gently tickle

Variation

This little cow eats grass.
This little cow eats hay.
This little cow looks over the hedge.
This little cow runs away.
And this big cow does nothing at all,
But lies in the fields all day.
We'll chase her and chase her
And chase her.

This Little Doggie

This little doggie said, "I'll go too some day."

This little doggie began to dig and dig. This little doggie danced a funny jig. This little doggie cried, "Ki! Yi! Ki! Yi! I wish I were big."

This little doggie ran away to play.

This Little Boy

This little boy found an egg.

begin with little finger

This little boy cooked it.

This little boy peeled it.

This little boy salted it.

And this little fat boy ate it all.

And he was so thirsty he went for some water,

walk your fingers up baby's arm
And he walked and he walked
continue walking up baby's arm
And he drank and he drank.
gently tickle under baby's arm

Variation

This one stole an egg.
This one fried it.
This one salted it.
This one ate it,
And this old dog went and tattled all about it!

This Little Mousie

This little mousie peeped with-in. This little mousie walked right in. This little mousie came to play. This little mousie ran away. This little mousie cried, "Dear me, Dinner is done, it's time for tea!"


The Book of Wiggles & Tickles



the book of wiggles & tickles

the book of wiggles & tickles

The Book of Wiggles & Tickles



The Book of Wiggles & Tickles

PALM TICKLES

Washington Square

From here to there

with one finger, draw a circle in baby's hand

To Washington Square.

When I get there

with two fingers, walk up baby's arm

I'll pull your hair.

gently tug on baby's hair

Sullivan Square

From here to there

draw a circle in baby's palm

To Sullivan Square.

When I get there

I'll pull your ear.

with two fingers, walk up baby's arm and gently tug baby's ear

1, 2, 3

1, 2, 3,

with one finger, draw a circle in baby s palm

Father caught a flea.

pretend to pick a flea out of baby's palm

Put him in a teapot

close baby's hand

To drink a cup of tea.

bring baby's hand to your mouth and kiss it

Slowly, Slowly

Slowly, slowly, very slowly

with one finger, slowly draw a circle in baby's

balm

Creeps the garden snail.

Slowly, slowly, very slowly

with one finger, walk up baby's arm

Up the wooden rail.

Quickly, quickly, very quickly

with one finger, quickly draw a circle in baby's

palm

Runs the little mouse.

Quickly, quickly, very quickly

with one finger, walk up baby's arm

In his little house.

Roly Poly

Roly Poly

Shot a bear.

Where did he shoot him?

Right in there.

1.2.3

The Book of Tapping & Clapping

Shoe the Horse

Shoe a little horse, Shoe a little mare, But let the little colt go Bare, bare, bare.

Variation 1

Shoe the colt, Shoe the wild mare. Here a nail, There a nail, Yet she goes bare!

Variation 2

Shoe a little horse,
Shoe a little mare
With a tap, tap here
And a tap, tap there.
But let the little colt go bare,
bare, bare.

Variation 3

Shoe the old horse

tap on the bottom of baby's foot
Shoe the old mare.
Pound a nail here,
Pound a nail there,
But let the little colty foot
go bare, bare, bare.

gently rub the bottom of baby's foot

Variation 4

Shoe the pony, shoe, Shoe the wild mare. Put a sack upon her back And see if she will bear!

Variation 5

Pitty, patty, polt,

tap on the bottom of baby's foot
Shoe a little colt.
Here a nail, there a nail,
Pitty, patty, polt.

Down the Street

There's a cobbler down the street tap on the bottom of baby's foot Mending shoes for little feet; With a bang and a bang And a bang, bang, bang; With a bang and a bang And a bang, bang, bang, bang.

Mending shoes the whole day long, Mending shoes to make them strong; With a bang and a bang And a bang, bang, bang; With a bang and a bang And a bang, bang, bang.

Cobbler Makes Shoes

The cobbler, the cobbler, makes my shoes;
He pounds them rap, rap, rap!
He makes them small, he makes them big,
And ever he pounds, tap, tap!

16

The Book of Tapping & Clapping



Pat-a-Cake

Pat-a-cake, pat-a-cake, baker's man, Roll 'em over, roll 'em over, fast as you can.

Pat-a-cake, pat-a-cake, baker's man, Roll 'em over, roll 'em over, throw 'em in the pan.

Variation

Patty cake, patty cake, baker's man, clap baby's hands together

Bake me a cake as fast as you can. Roll it and pat it and mark it with a "B,"


move baby's hands in a circle, pat them together, and write a "B" on them

And put it in the oven for baby and me!

push baby's hands toward baby, pull them toward your mouth, and pretend to nibble on baby's hands

One Potato, Two Potato

One potato, two potato, Three potato, four; Five potato, six potato, Seven potato, more.



Handy Pandy

Handy Pandy, Sugar Candy, Which one will you choose? Top or bottom?

hide a small object in one hand, then pound fists together one on top of the other; at the end, ask the child to guess which hand has the object

Peas Porridge Hot

Peas porridge hot, Peas porridge cold, Peas porridge in the pot Nine days old.

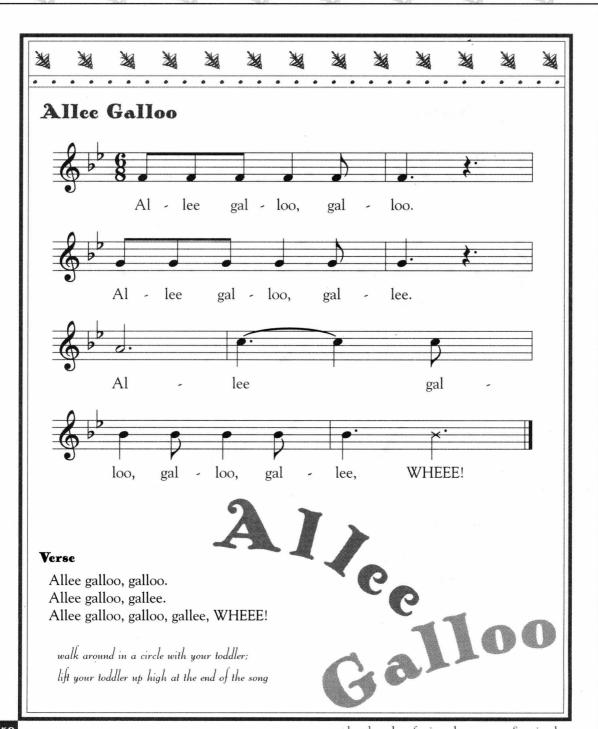
Some like it hot, Some like it cold, Some like it in the pot Nine days old.

My mammy likes it hot, My daddy likes it cold, But I like it in the pot Nine days old.

The Book of Simple Songs & Circles




The Book of Simple Songs & Circles




50

the book of simple songs & circles

The Book of Simple Songs & Circles



The Book of Lullabies



Lesson	
Title	Page
Bounces	
Wiggles	
Tickles	
Tapping/Clapping	
Simple Songs	
Simple Circles (toddlers only)	
Classical Music: Keeping the Beat	
Lullabies	

Available Resources

Classical Music for Movement

CD-903 Music for Creative Movement (3-CD set)

CD-493 First Steps in Classical Music: Keeping the Beat

Books for Preschool and Early Elementary

G-5880 First Steps in Music for Preschool and Beyond

G-5276 The Book of Pitch Exploration

G-5277 The Book of Echo Songs

G-5278 The Book of Call and Response

G-5280 The Book of Children's SongTales

G-5876 The Book of Movement Exploration

G-5877 The Book of Finger Plays and Action Songs

G-5878 The Book of Beginning Circle Games

G-5879 The Book of Songs and Rhymes with Beat Motions

Recordings for Kids of All Ages

by John M. Feierabend and Jill Trinka

CD-645 There's A Hole in the Bucket

CD-646 Had a Little Rooster

CD-647 Old Joe Clark

CD-493 First Steps in Classical Music: Keeping the Beat

G-7001 Set of all four recordings above

plus First Steps in Music for

Preschool and Beyond

G-7001A Complete Curriculum Package

Set of all books and recordings above

Save over \$40 with this offer!

Companion Materials

G-6400 Vocal Development Kit

(Puppets, toys, and instruments with manual)

G-6509 Pitch Exploration Stories

(12 large picture cards)

G-6510 Pitch Exploration Pathways

(12 large picture cards)

G-6511 Oh, In the Woods

(12 large picture cards)

G-7962 Down by the Bay


(10 large picture cards)

Move It!

DVD-549 Music DVD, CD, and booklet

Move It! 2

DVD-756 Music DVD, CD, and booklet











Folk Song Picture Books (with downloadble MP3)

G-6535	The Crabfish
G-7178	My Aunt Car

G-7178	My Aunt Came Back
G-7179	There Was a Man

G-7416 Father Grumble

G-7690 The Derby Ram


G-7844 The Frog and the Mouse

G-8121 Risseldy Rosseldy

G-8122 The Tailor and the Mouse

G-8454 There's a Hole in the Bucket

G-8585 The Other Day I Met a Bear







Lomax the Hound of Music

DVD-829 The Best of Lomax the Hound of Music (2 Hours)
CD-830 Lomax the Hound of Music:Favorite Songs (25 Songs)

Conversational Solfege

Level 1:

G-5380 Teacher's Manual

G-5380FL Flashcards G-5380S Student Book

CD-526 Classical Selections CD







Level 2:

G-5381 Teacher's Manual

G-5381FL Flashcards G-5381S Student Book

CD-527 Classical Selections CD





Level 3:

G-5382 Teacher's Manual G-5382S Student Book

Related Materials

G-8453 Word Wall

G-5547 The Book of Tunes for Beginning Sight-Readers



Song Collections for Older Children

G-5279 The Book of Young Adult SongTales

G-8552 The Book of Canons G-8663 The Book of Song Dances

Book of Church Songs and Spirituals

G-7816 Spiral Bound and illustrated





Books for Infants and Toddlers

G-4974 First Steps in Music for Infants and Toddlers

G-4975 The Book of Bounces

G-4976 The Book of Wiggles and Tickles

G-4977 The Book of Tapping and Clapping

G-4978 The Book of Simple Songs and Circles

G-4979 The Book of Lullabies

G-5145 Set of 5 books above

Recordings for Infants and Toddlers

CD-437 'Round and 'Round the Garden: Music in My First Year!

CD-438 Ride Away on Your Horses: Music, Now I'm One!

CD-439 Frog in the Meadow: Music, Now I'm Two!

CD-493 First Steps in Classical Music: Keeping the Beat

G-5483A Complete Curriculum Package Set of all books and recordings above

Save over \$40 with this offer!

G-5483 Set of all four recordings above plus First Steps in Music for Infants and Toddlers

Instructional DVDs

DVD-499 *Music and Early Childhood*(30-minute documentary produced by
Connecticut Public Television)

DVD-875 First Steps in Music;

The Lectures (5 DVDs)

DVD-947 First Steps in Music: In Action DVD


DVD-946 Conversational Solfege Explained (3 DVDs)

















First Steps in Music Series by John M. Feierabend

GIA Publications, Inc.

7404 S. Mason Ave., Chicago, IL 60638 1.800.442.1358 or 708.496.3800, 8:30 A.M.–5 P.M. CST, M–F

Fax: 708.496.3828 • Email: custserv@giamusic.com www.giamusic.com • www.giamusic.com/feierabend





Feierabend@aol.com www.giamusic.com/feierabend

Dr. John Feierabend is considered one of the leading authorities on music and movement development. He is a Professor of Music and the Director of the Music Education Division at The Hartt School of the University of Hartford and is a past President of the Organization of American Kodály Educators as well as a NAfME Lowell Mason Fellow. A music educator for

over thirty years, he continues to be committed to collecting, preserving and teaching the diverse folk music of our country and using that folk music as a bridge to help children understand and enjoy classical music. His work is based on his belief that many generations can share common experiences such as traditional folk songs and rhymes, which can help develop a valuable but dwindling commodity - a sense of community. Dr. Feierabend's research has resulted in two music curricula; First Steps in Music, a music and movement program for infants through elementary aged children and Conversational Solfege, a music literacy method for use in general music classes. Dr. Feierabend also helped develop the PBS children's television series Lomax: The Hound of Music, which is based on his First Steps in Music curriculum.



http://www.feierabendmusic.org

The chief aim of the Feierabend Approach is to build community through music by evoking enthusiastic participation of all people. To that end this approach strives for all people to become tuneful, beatful and artful through research based and developmentally appropriate pedagogies that use quality literature. Ideally begun in early childhood, these goals remain of primary importance at any age as they serve as the foundation for all further musical development. Accomplish these goals by first learning authentic folk songs and folk dances (music and movement created by a community for the purpose of encouraging community participation). Further the understanding and appreciation of music through making connections from folk songs and dances to masterworks.

Learning notation, playing instruments and giving performances are secondary goals and should be introduced only after individuals become tuneful beatful and artful. Present notation only after rhythm and melodic elements are aurally (conversationally) understood through the use of rhythm syllables and solfege syllables. Express music through instruments rather than use instruments to become musical.

The mission of the Feierabend Organization is to promote and create print and electronic resources that further develop these ideas, to promote seminars and teacher certification training that encourage these ideas and to organize regional, national and international conferences that proliferate and expand on these ideas